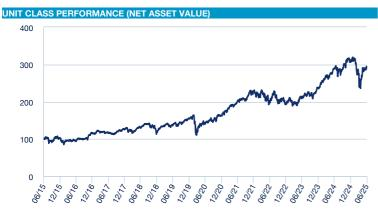
Marketing communication for retail investors SABADELL ESTADOS UNIDOS BOLSA, F.I. - PLUS

Asset Management

The Fund invests primarily in shares of companies based in, or carrying out the majority of their activities in, the United States. The selection of securities is made by taking into account not only economic and financial aspects but also extra-financial criteria of sustainable investment, environmental, social and good governance, also known as ESG, applying the ESG methodology developed by Amundi.

Further description of the investment policy can be found in the key investor information document (KIID), which is available at sabadellassetmanagement.com. WARNING: This Fund can invest up to 25% in fixed income securities rated below investment grade, which represents a high credit risk.



FUND FACTS	
Category	AMERICAN EQUITY
Recommended investment term	7 years
Benchmark Index	S&P 500 Net Total Return
Date of incorporation	08/05/1997
Asset base	558,989,824.15
Reference currency	EUF
CNMV registration number	01017

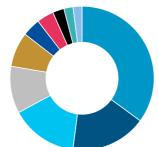
CLASS FACTS	
Management fees	1.65%
Minimum investment	100,000 €
ISIN	ES0138983012
Date of creation	29/05/2015
Depositary fees	0.10%

The Fund is actively managed against a benchmark and seeks to outperform the S&P 500 Net Total Return Index. The Fund is primarily exposed to benchmark issuers. However, management of the Fund is discretionary and will be in issuers not included in the benchmark. The Fund monitors risk exposure relative to the benchmark, even if the deviation from the benchmark is significant.

PORTFOLIO STRUCTURE AT REPORTING DATE (SUBJECT TO CHANGE	Ξ)	PERFORMANCE	
Number of holdings	45	Annualised returns	
		2015	-
Top ten holdings		2016	11.64%
AC.NVIDIA CORP (USD)	7.69%	2017	9.36%
AC.MICROSOFT CORP (USD)	5.71%	2018	-4.21%
AC.AMAZON.COM INC (USD)	5.00%	2019	28.67%
AC.TRUIST FINANCIAL CORP (USD)	4.49%		
AC.MARTIN MARIETTA MATERIALS (USD)	4.42%	2020	6.73%
AC.ALPHABET INC CL A (USD)	4.00%	2021	38.59%
AC.FREEPORT-MCMORAN INC (USD)	3.81%	2022	-15.12%
AC.APPLE INC (USD)	3.72%	2023	22.92%
AC.QUANTA SERVICES INC (USD)	2.92%	2024	29.00%
AC.BROADCOM INC (USD)	2.74%	2024	23.0070
Reference to portfolio holdings should not be considered as a recommendation	ion to buy or sell any	Cumulative returns	
security and securities are subject to risk.		VTD	4.040/
Portfolio structure at reporting date (Subject to change)		YTD	-4.04%

Sector allocation

Information Technology: 35.06%	
Industrials: 16.99%	
Financials: 15.07%	
Materials: 10.59%	
Consumer Discretionary: 7.79%	
Communication Services: 4.06%	
Health Care: 3.83%	
Energy: 2.56%	
Consumer Staples: 2.07%	
Utilities: 2.00%	



YTD	-4.04%
1 Month	3.44%
3 Months	8.09%
6 Months	-4.04%
12 Months	1.74%

Past performance is not a reliable indicator of future performance.

RISK & REWARD STATISTICS (Last 36 months) Return		
% Months with positive return	61.11%	
Best monthly return	12.15%	
Worst monthly return	-10.57%	
Risk		
Fund volatility	18.29%	

Fund volatility	18.29%
Sharpe Ratio	0.62

Risk Indicator1234567The risk indicator represents the risk and return profile as presented in the KID. The lower risk
level does not imply no risk. The risk indicator is not guaranteed and may change over time.
Detailed information on the Fund's risks can be found in its prospectus.The risk indicator is not guaranteed and may change over time.

Sabadell Asset Management a company of Amundi

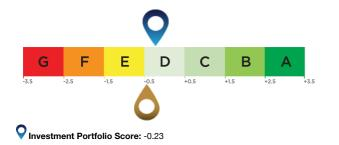


Marketing communication for retail investors SABADELL ESTADOS UNIDOS BOLSA, F.I. - PLUS

AVERAGE ESG RATING (source : Amundi)

Environmental, social and governance rating

ESG Investment Universe: S&P 500



ESG Coverage (source : Amundi) *

	Portfolio	ESG Investment Universe
Percentage with an Amundi ESG rating ²	100.00%	99.99%
Percentage that can have an ESG rating ³	98.47%	100.00%
* Securities that can be rated on ESG criteria.	The total may be di	fferent from 100% to reflect the
real exposure of the portfolio (cash included).		

CESG Investment Universe Score1: -0.46

ESG Terminology

ESG criteria

The criteria are extra-financial criteria used to assess the Environmental, Social and Governance practices of companies, states or local authorities:

"E" for Environment (energy and gas consumption levels, water and waste management, etc.).

"S" for Social/Society (respect for human rights, health and safety in the workplace, etc.).

"G" for Governance (independence of board of directors, respect for shareholders' rights, etc.)

ESG Rating

The issuer's ESG rating: each issuer is assessed on the basis of ESG criteria and obtains a quantitative score, the scale of which is based on the sector average. The score is translated into a rating on a scale from A (highest rating) to G (lowest rating). The Amundi methodology provides for a comprehensive, standardised and systematic analysis of issuers across all investment regions and asset classes (equities, bonds, etc.) ESG rating of the investment universe and the portfolio: the portfolio and the investment universe are given an ESG score and an ESG rating (from A to G). The ESG score corresponds to the weighted average of the issuers' scores, calculated according to their relative weighting in the investment universe or in the portfolio, excluding liquid assets and non-rated issuers

Amundi ESG Mainstreaming

In addition to complying with Amundi Responsible Investment Policy⁴, Amundi ESG Mainstreaming portfolios have an ESG performance objective that aims to achieve a portfolio ESG score above the ESG score of their ESG Investment universe.

- ¹ The investment universe reference is defined by either the fund's reference indicator or an index representative of the ESG-related investable universe
- ² Percentage of securities with an Amundi ESG rating out of the total portfolio (measured in weight).
- ³ Percentage of securities for which an ESG rating methodology is applicable out of total portfolio (measured in weight).
- ⁴ The updated document is available at https://www.amundi.com/int/ESG.

Sustainability Level (source : Morningstar)



The sustainability level is a rating produced by Morningstar that aims to independently measure the level of responsibility of a fund based on the values in the portfolio. The rating ranges from very low (1 Globe) to very high (5 Globes).

Source: Morningstar © Sustainability Score - based on the corporate ESG risk analysis offered by Sustainalytics and used in the calculation of Morningstar's sustainability rating. © 2025 Morningstar. All rights reserved. Information, data, analysis and opinions ("Information") contained herein (1) include information owned by Morningstar; (2) may not be copied or redistributed; (3) do not constitute investment advice; (4) are provided for information purposes only; (5) are not guaranteed to be complete, accurate or timely; and (6) may be extracted from fund data published at various dates. Morningstar is not responsible for any business decisions. damages or other losses related to the Information or its use. Verify all the Information before using it and do not make any investment decisions without the advice of a professional financial advisor. Past returns do not guarantee future results. The value and investment income can both fall and rise

This Fund promotes environmental or social characteristics (Article 8 of Regulation (EU) 2019/2088) but does not aim at sustainable investment. The decision of the investor to invest in the Fund should take into account all the characteristics or objectives of the Fund. There is no guarantee that ESG considerations will improve the Fund's investment strategy or performance. Information on sustainability aspects can be found in the Sustainability Annex of the Fund's prospectus, in the Global Responsible Investment Policy and in the Sustainabile Finance Statement, available at sabadellassetmanagement.com.



⁸Sabadell

Asset Management

Marketing communication for retail investors SABADELL ESTADOS UNIDOS BOLSA, F.I. - PLUS

Important Information

This is a commercial communication. Please refer to the prospectus and Key Information Document before making any final investment decision.

This material is intended for retail customers.

This material contains information on Investment Funds constituted in Spain (the "Funds"), supervised and authorized for distribution by the National Securities Market Commission (CNMV). The management company of the Funds is Sabadell Asset Management, S.A., S.G.I.I.C., S.U. (hereinafter "Sabadell Asset Management"), registered with the CNMV under number 58 and with registered office at Paseo de la Castellana number 1, 28046 Madrid.

This material is for informational purposes only, does not constitute a recommendation, financial analysis or investment advice, nor does it constitute a request, invitation or offer to buy or sell Funds.

This material has not been submitted to the approval of the CNMV and is intended exclusively for publication in Spanish jurisdiction and for persons who can receive it without violating the applicable legal or regulatory requirements. The information contained in this material may not be copied, reproduced, modified or distributed to third parties in any other country without the prior written authorization of Sabadell Asset Management.

Investing involves risks. An investor's decision to invest in the Funds should take into account all the characteristics or objectives of the Funds. **Past returns are neither a guarantee nor an indicator for future results**. The return on the investment and the value of the principal of an investment in the Funds or in another investment product may rise or fall and result in the loss of the amount initially invested. All investors should seek professional advice before making any investment decision, in order to determine the risks associated with the investment and its suitability. It is the responsibility of investors to read the existing legal documents, in particular the current prospectus of each Fund. Subscriptions to the Funds will only be accepted on the basis of current legal documents, i.e. their most recent prospectus and/or the Key Information Document which, together with the latest annual and half-yearly reports, can be obtained free of charge at Sabadell Asset Management's registered office. Information on the risks, costs and expenditure of the Funds can be obtained in the Key Information Document or in the prospectus. Profitability data does not take into account fees and costs associated with the issuance and redemption of Fund shares.

Information on sustainability issues can be found in the Amundi Responsible Investment Policy or the Amundi Sustainable Finance Statement available at: https://about.amundi.com/Metanav-Footer/Footer/Quick-Links/Legal-documentation and in the Sustainability Annex of the respective Fund prospectuses available at sabadellassetmanagement.com.

Shares/units may only be acquired on the basis of the latest prospectus, the Key Information Document and other documentation in force, which may be obtained free of charge from the registered office of Sabadell Asset Management, or on the website sabadellassetmanagement.com.

This information is not intended for distribution or offering of securities or services in the United States, territories under its jurisdiction, or to U.S. persons or entities. The Funds have not been registered in the United States.

This material is based on sources that Sabadell Asset Management considers reliable at the time of publication. Data, opinions and analyzes may be modified without prior notice. Sabadell Asset Management does not accept any responsibility, either direct or indirect, that may arise from the use of the information contained in this material. Sabadell Asset Management is not responsible for any decisions or investments made on the basis of the information contained in this material.